LRS SERIES Outdoor Lighting

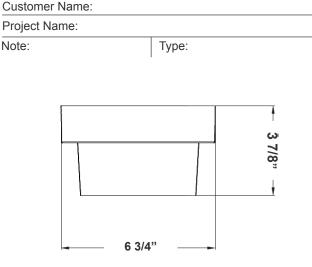
LRS-E-MCT-C90-WH



LED Wall Pack with double-walled clear/frosted lens is ideal for general site lighting, loading docks, doorway, pathway and parking areas.

eatures

- Back plate: Die-cast aluminum
- Polycarbonate Lens



STGA

6 3/4"(W) x 3 7/8"(H)

- 7-Year Warranty
- Multi CCT Switch is Inside Fixture

Technical Specifications

Electrical:

- Voltage: 120V AC 60Hz
- Wattage: 12W
- Power Factor: >0.90
- Efficacy: 54 LPW

Mechanical:

- Back plate: Die-Cast Aluminum with Mounting/Gasket . Installed
- Polycarbonate Lens
- Operating Temperature: -4°F to 104°F
- Wet Location
- 7-Year Warranty
- IP44

Lighting:

- Total Lumens: 650LM
- Color Temperatures: 3000K/ 4000K/ 5000K •
- Color Rendering Index: CRI ≥ 90
- Beam Angle: 90° x 110°
- Rated life: 70,000 Hrs

Applications:

LED Wall Pack with double-walled clear/frosted lens is ideal for general site lighting, loading docks, doorway, pathway and parking areas.

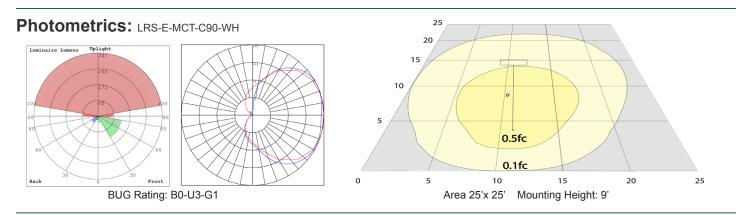
Other Models:

- 12W | 650LM | LRS-E-MCT-C90-BK
- 12W | 650LM | LRS-E-MCT-C90-MGBR










Other Views:



Performance Table: LRS-E-MCT-C90-WH

MODEL NO.	Wattage	Voltage	Lumens	Color Temp.	BUG Rating	LPW
LRS-E-MCT-C90-WH	12W	120V	650LM	3000K 4000K 5000K	B0-U3-G1	54

Sample Ordering

Model	-	Color Temp.).	CRI	Housing		
LRS] -	E] -	MCT] -	C90] —	WH	

Other Models:



LRS-E-MCT-C90-BK



LRS-E-MCT-C90-MGRB



